

Framing for Exterior Door "A"

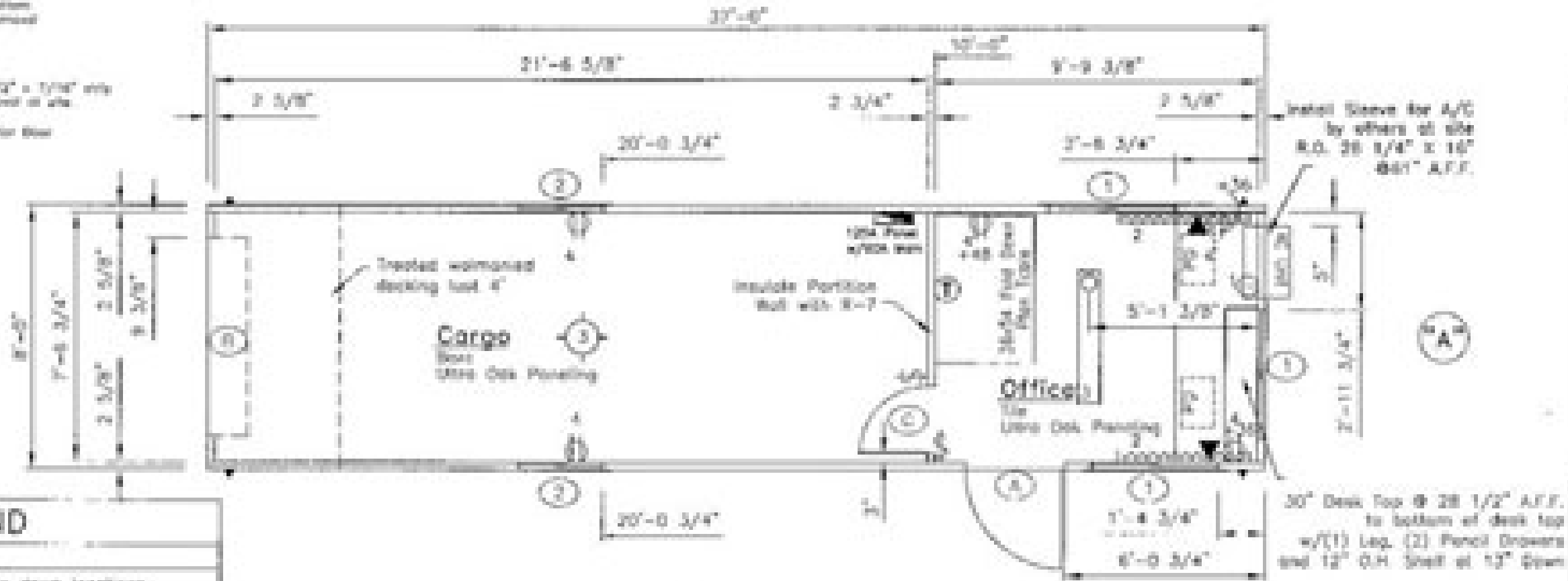

APPROVED FOR PRODUCTION

DRAWING LEGEND

SYMBOL	QTY.	DESCRIPTION
•	2	Over the Floor hurricane straps/Tie down locations
	1	120/240 electric panel
	7	120V Electric 48" baseboard heater (+4" A.F.F.)
(T)	1	Thermostat (+54" A.F.F.)
	5	120V Ivory duplex grounding type (+18" AFF unless noted)
	1	120V Ivory single A/C Recept (+54" AFF)
◀	2	2x4-Box w/3/4" conduit thru floor for phone/data (+30" AFF unless noted)
s/s	2	120V Ivory toggle type (+48" AFF unless noted)
	1	120V 4' (2) tube surface mount w/diffuser
	1	120V Porcelain base incandescent light



Electrical Riser Diagram

Ckt#	Breaker size	Description	Qty	Voltage	Wattage per item	Connected load	[illegible]	Calculated load	Total
[illegible]	[illegible]	[illegible]	[illegible]	[illegible]	[illegible]	[illegible]	[illegible]	[illegible]	[illegible]

Wire Size Chart

Breaker Size	Wire Size	Breaker Size	Wire Size
15A	#14	80A	#4
20A	#12	90A	#3
30A	#10	100A	#3
40A	#8	110A	#2
50A	#6	125A	#1
60A	#6	150A	1/0

DOOR & WINDOW SCHEDULE

SYMBOL	QTY.	DESCRIPTION	ROUGH OPENING
A	2	36x80 standard vinyl clad door w/alum. frame and 10x10 safety glazed lite, stop chain, knob lock set, weatherstripping, minigutter and threshold	38 x 80 see R.O. Detail
B	1	72 X 68 Steel roll-up overhead w/minigutter	72 x 68 1/2
C	1	24x80 hollow core door w/factory frame and passage knob set	24 5/8 x 81 5/8
1	3	46x27 horizontal slider w/aluminum mill frame single glass, blinds and bug screen	45 1/4" x 27 1/4" up 41 1/4" A.F.F.
2	2	30x14 horizontal slider w/aluminum mill frame single obscure glass and bug screen	30 1/4" x 14 1/4" up 54 1/4" A.F.F.